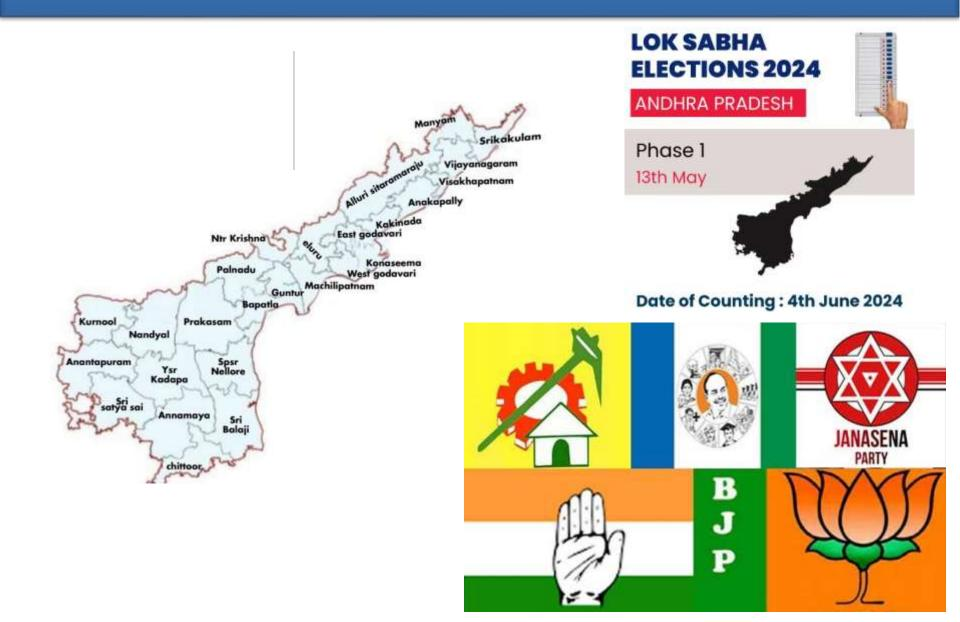
Andhra Pradesh State Baseline Election Survey 2024



Andhra Pradesh State Election Pulse 2024 – Survey Statistics

Conducted Booth level survey in **Andhra Pradesh State** with an aim to Profile each Assembly Unit with respect to the voters and their voting preferences for the next elections.

We make sure all the Age groups, Gender and castes are represented in the sample.

➤ Rural & Urban (Mandals & Villages) covered during the field survey covered.

➤ Information on the local leaders will be collected to the extent possible.

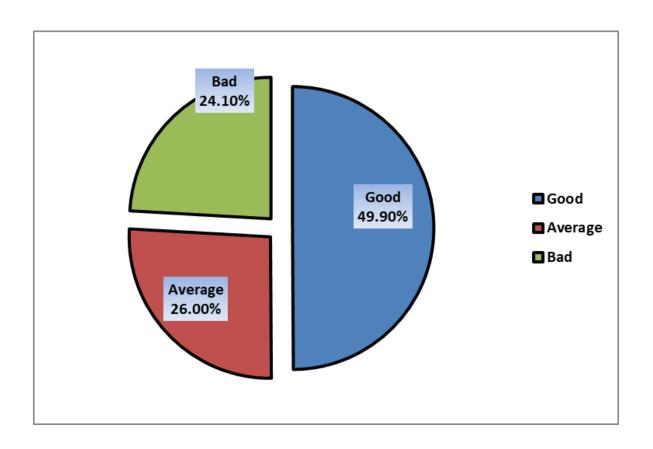
Survey Statistics			
Assemblies Covered 175			
TOTAL SAMPLE SIZE TAKEN	105000 (600 Samples per AC)		

Prediction: In Andhra Pradesh YSRCP may form Government



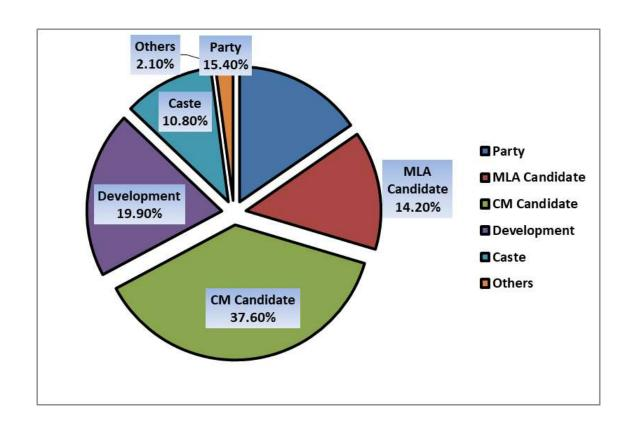
Field work date: 17th March 2024 to 7th April 2024

People's response about performance of Jagan Mohan Reddy's YSRCP Government



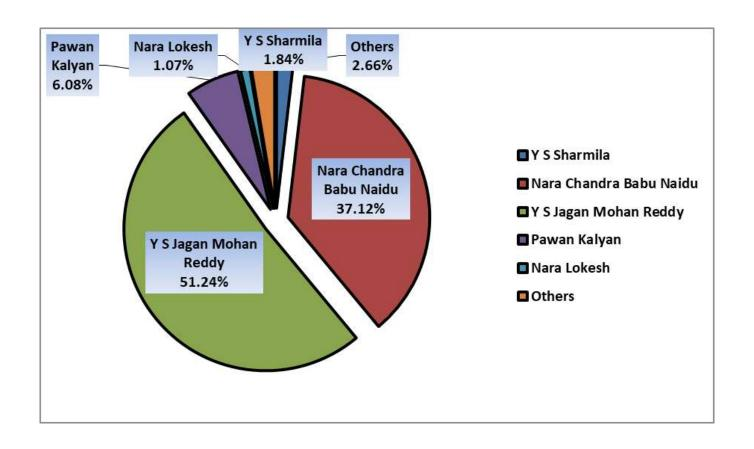


Factors Which People consider before they vote in coming Assembly Elections





People's Choice for Next CM for Andhra Pradesh in coming Assembly Elections





Expected Vote Share

Overall State			
YSRCP	49-51 %		
TDP + Janasena + BJP	45-46 %		
Congress	0.8-1 %		
Others	2.5-3.5 %		

YSRCP Vote Share

Rayalaseema	52-54%
Uttara Andhra/Costal	49-51 %

Janasena Contesting Seats	41 -42 %
	45 4600
TDP Contesting Seats	45- 46%
BJP Contesting Seats	39- 40 %



State Pulse – District wise

		TDP+Janasena+	
District	YSRCP	ВЈР	Tough Fight
Srikakulam(10)	6	2	2
Vizianagaram(9)	7	1	1
Vishakapatnam(15)	5	6	4
East Godavari(19)	6	8	5
West Godavari(15)	6	5	4
Krishna(16)	6	6	4
Guntur(17)	8	4	5
Prakasham(12)	8	2	2
Nellore(10)	9	0	1
Chittoor(14)	10	2	2
Anantapur(14)	9	3	2
Kurnool(14)	13	0	1
Kadapa(10)	10	0	0
	103	39	33



In Tough fight 33 Constituencies YSRCP is having edge abut 20-25 Constituencies

YSRCP will win 20-21 in Parliament Constituencies and Alliance may win in 4 – 5 Constituencies

	TDP+Janasena+BJP	YSRCP	Congress Candidate	Others
Age	Age Wise			
18-25	49.27	48.45	0.96	1.32
26-35	46.08	52.31	1.31	0.31
36-45	45.64	53.21	0.98	0.17
46-55	44.66	53.91	1.20	0.23
55+	42.35	57.00	0.32	0.32
Gender		Gender Wise	<u> </u>	
Female	43.11	55.50	1.17	0.22
Male	47.36	51.30	1.08	0.26
Education		Education Wi	se	
1st to 9th class	43.48	55.37	0.90	0.25
Graduation (Degree)	47.88	50.90	1.07	0.16
Illiterate	43.93	55.28	0.48	0.31
PG	49.81	48.55	1.64	0.00
SSC to Intermediate	46.60	52.11	1.00	0.28



Occupation Wise					
	TDP+Janasena+BJP	YSRCP	Congress Candidate	Others	
Agriculture	36.85	62.02	0.75	0.38	
Business	47.08	51.54	0.85	0.53	
Doctor	44.55	49.39	3.03	3.03	
Driver	41.6	56.72	1.47	0.21	
Farmer	39.24	59.4	1.16	0.19	
Govt Employee	50.09	47.98	1.55	0.39	
Housewife	42.72	56.02	1.14	0.11	
New Jobers	44.35	54.39	1.26	0	
Labour	44.59	54.65	0.59	0.17	
Mechanic	40.98	56.02	3.01	0	
Petty Trader(Road Side shops)	30.45	69.55	0	0	
Pvt Employee	47.26	51.29	1.45	0	
Shop Owner	44.15	55.18	0.67	0	
Skilled Worker	43.26	56.74	0	0	
Student	46.03	52.57	1.23	0.18	
Supervisor	49.03	48.21	2.76	0	
Tailor	49.85	49.24	0.92	0	



Caste Wise				
Caste	TDP + Janasena+BJP	YSRCP	Congress Candidate	Others
BC	46.59	52.29	0.87	0.26
Christian	41.45	57.26	1.29	0
Minorities (Muslim)	41.24	56.45	1.96	0.36
OC	51.82	47.17	0.65	0.36
SC	43.63	55.83	0.37	0.17
ST	45.43	52.44	1.92	0.21



Sub Caste	Sub Caste Wise			
	TDP+Janasena+ BJP	YSRCP	Congress Candidate	Others
Balija	52	48	0	0
Brahmins	46.98	51.01	2.01	0
Chakali	43.82	54.58	1.2	0.4
Chary	46.09	52.17	1.74	0
Choudary	56.34	43.31	0	0.35
Christian	41.86	56.81	1	0.33
Goud	45.8	52.93	0.76	0.51
Kamma	51.05	48.48	0	0.47
Kapu	53.56	44.71	1.3	0.43
Kshetriya	48.89	51.11	0	0
Kummari	41.8	56.08	2.12	0
Kurma	42.5	55.5	2	0
Lambadi	43.12	53.86	2.59	0.43
Madiga	43.82	54.63	1.42	0.13
Mala	44.8	53.81	1.31	0.08
Mangali	46.68	50.85	2.47	0
Mudiraj	44.66	54.37	0.32	0.65
Munnuru kapu	41.03	58.97	0	0
Muslim	40.39	58.03	1.43	0.16
Nagavamsham	45	54	1	0

Sub Caste	Sub Caste Wise			
	TDP+Janasena+ BJP	YSRCP	Congress Candidate	Others
Naidu	54.76	44.49	0.74	0
Padmashali	46.12	52.43	0.49	0.97
Perika	44.23	53.85	1.92	0
Rajaka	41.27	57.94	0.79	0
Rajulu	44.83	48.28	4.45	2.45
Reddy	30.16	68.89	0.95	0
Relli	32.22	67.78	0	0
Settibalija	40	60	0	0
Telaga	41.38	58.62	0	0
Turupu Kapu	46.38	53.62	0	0
Uppari	45.56	48.89	3	2.56
Vadabalija	50	50	0	0
Vaddera	44.74	54.39	0.88	0
Vadla	51.61	47.39	1	0
Valmiki	50	50	0	0
Velama	41.18	56.82	2	0
Vyshya	37.08	62.92	0	0
Yadav	43.81	55.24	0.71	0.24
Yerukula	49.48	49.48	1.03	0

Observations

- ➤ Prediction is YSRCP is going to win 120-130 seats in Assembly constituency and 20-21 in Parliaments, momentum still with them
- ➤ Women vote share is close to 60%, which is highest ever
- > YSRCP cadre is very good
- > Pensioners are very angry and it can go almost one sided to YSRCP
- Comments of TDP leaders on volunteers and EC complaints can damage Alliance and helps YSRCP
- ➤ In Alliance cadre is not trusting each other which is positive to YSRCP
- Minorities good movement towards YSRCP
- ➤ Lower income group BCs will til towards YSRCP
- ➤ In Rural youth Jagan has more craze than CBN –
- ➤ 31 seats of Janasena and BJP, alliance has chance of winning maximum 4-6 seats
- ➤ Congress is not going to take YSRCP votes, in fact it is helping YSRCP by splitting anti incumbency votes
- ➤ Volunteers system helping YSRCP in eliminating Middle man and it directly helps common man in getting Government benefits
- ➤ Janasena Cadre was expecting Pawan Kalyan as a CM but due to allocation of 21 seats cadre disappointed.
- ➤ BJP is having only 1 -2 % of vote and which is negative to Alliance which directly helps YSRCP
- ➤ Internal Connectivity roads are not good which is negative to YSRCP
- ➤ After YSRCP manifesto, Vote share may increase to YSRCP.
- ➤ JAGAN 2019 Manifesto all most implemented that also positive to YSRCP

CONTACT

M.Naganna

Managing Director

Head Office:

Third Vision Research & Services #3-6-365/C,Flat No 306, Pavani Estates Beside TTD Kalyana Mandapam, Liberty X Roads, Himayatnagar, Hyderabad, Telangana 500029 Off Ph-8686054545 Mobile 09948582506 Landline 040 60502506

http://thirdvisionservices.com/



